

iPod Checkout

Management & Customization

February 21st, 2007 by Adam Hughes

iPod Museum Mode

Notes

• How many people know about iPod notes?

On all iPod software from 2.0 and greater there is an extra feature called notes(text files).

- Notes are found in the Extras Menu on the iPod
- The Notes feature allows iPod users to make personal multimedia presentations.



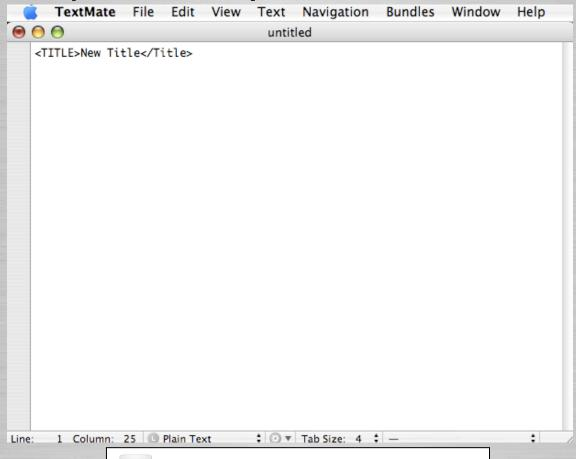
Oreating Notes



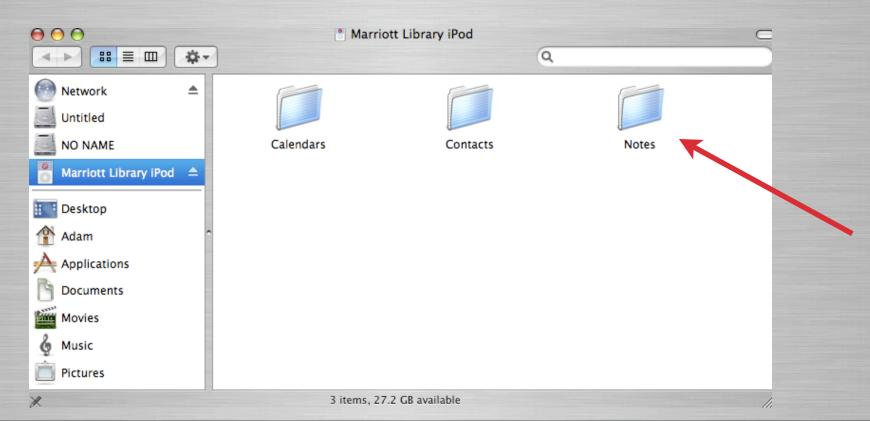
 To create a note, open a text application such as TextMate

• Each note can load up to a thousand text notes onto an iPod for display. Each note can be up to 4KB.

It is simple to title your note.



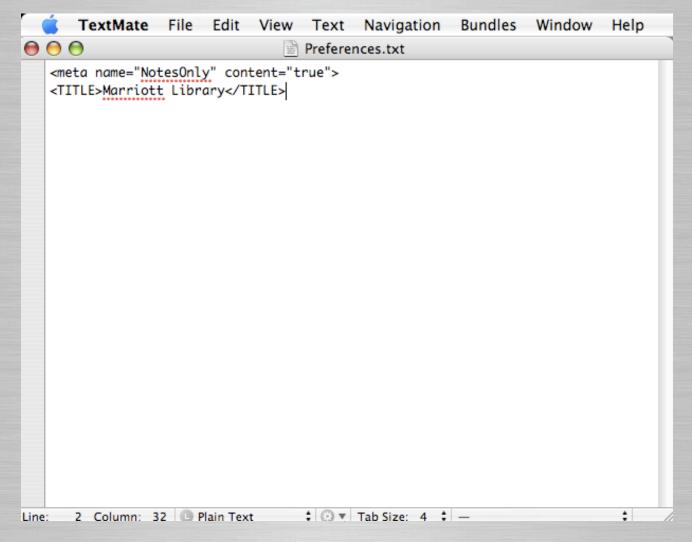
- To load a note onto an iPod
 - Copy the plain text file to the Notes folder on the iPod.



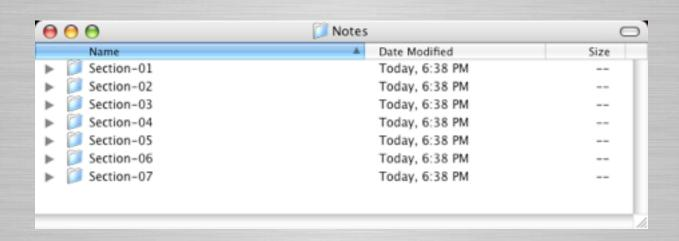
- To view a note on an iPod:
 - On the iPod, choose Extras > Notes and choose a note.



To set iPod to Notes Mode or Museum Mode



- Using Folders to Organize
 - Create folders inside the Notes folder, and put notes inside to organize





Linking to Notes and Folders

- You can add links to a note to jump to another note, a menu item, a video, or an audio file.
- To Link to another note:
 - Link to another note

Linking to Notes and Folders

- In this example: Link to another note
 - is the tag that creates a link
 - note file is the name of the file that you want to use
 - link to another note is the text a user sees underlined on the iPod screen
 - ends the link



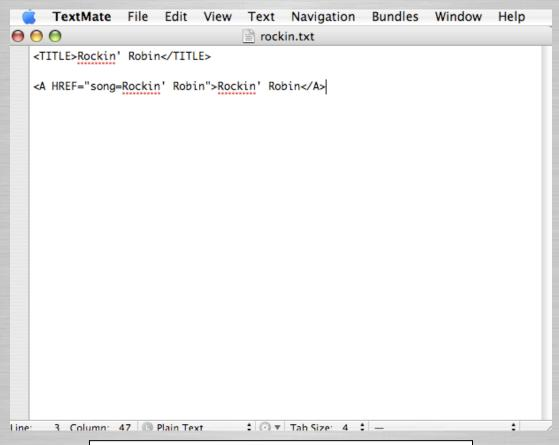
Linking to Notes and Folders

Linking to another note or folder you would use this code:

Link to another note

Linking to Songs and Audio

If you wanted to link to a song or audio it would look like this.



Linking to Video

Linking to a video is as easy as linking to audio.

All you have to do is change song to video.

Cool Video

Fine Tuning your iPod

Olf you don't want to display all your notes at once you can use a ".linx" file

```
main.linx

<TITLE>Marriott Library iPod</Title>

<A HREF="/howtouse.txt">Learn How to Use</A>

<A HREF="/marriott.txt">Marriott Library</A>

<A HREF="/multimedia.txt">MultiMedia Center (MMC)</A>
```

Now What?

Now that you have learned how to make notes and make a cool iPod experience. What can you do with it?

Orientations-(Student, New Employee)

Lectures-(Place your lecture on the iPod)

Any thing you can think of.



Now What?



In the MMC we have the iPod Cloner Tool.



iPod Cloning Tool

iPod Cloning script

```
if [ "$answer" = "button returned:Yes" ]; then
   asr restore --source ~/Documents/iPod_Project/iPod_image.dmg --target "/Volumes/Marriott Library iPod" --erase -disableOwners --noprompt
fi
```

To Learn More

- If you want to learn more about Notes go to the Apple Website.
 - http://developer.apple.com/hardwaredrivers/ipod/ iPodNotesFeatureGuideCB.pdf
- Or go to our website
 - http://www.scl.utah.edu/newinfo/lp0dmain.html



Questions?

